DT611MK Series 2-Wire Outdoor Station

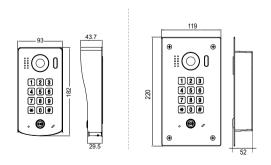




DESCRIPTION

2-wire system color fisheye camera outdoor station with machanical keypad access control.

DIMENSION



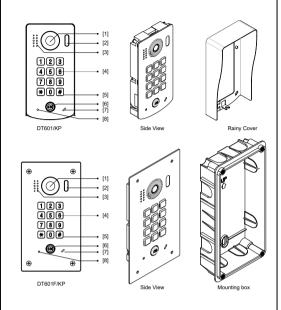
FEATURES

- 4mm plexiglass cover
- 170° fisheye high resolution camera
- Anti-tamper screw installation
- Full stainless steel materials design
- Machanical keypad access control
- Adjustable Normally Open/Close reply output for lock
- IP54 strong waterproof
- Surface and flush mounting optional

D611(MK) Series Product Information

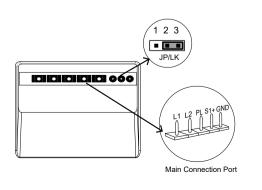


1. Parts and Functions



- [1] Fisheye camera Lens
- [2] LED CAM
- [3] Speaker
- [4] KEY_MK
- [5] LED_KEY
- [6] Call Button
- [7] Microphone
- [8] LED_POW

2. Terminal Description



Lock Control Jumper: To select the lock type.

Main Connect Port: To connect the bus line and the electronic locks

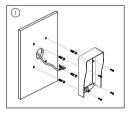
L1,L2: Connect to the bus line, non polarity.

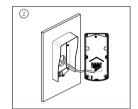
PL: External lock power input, connect to the power positive(power +).

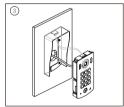
S1+,GND: Lock power connection port.

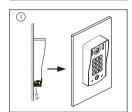
3. Mounting

Surface mounting









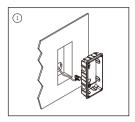
- 1. Drill holes in the wall to match the size of screw stoppers, then attach the rainy cover to the wall.
- 2. Connect the cable correctly.
- 3. Attach the panel to the rainy cover.
- 4. Use the special screwdriver and the screws to fix the panel.

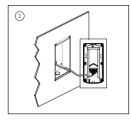


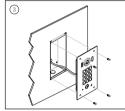
D611(MK) Series Product Information



Flush mounting









- 1. Drill a hole in the wall to match the size of the mounting box and attach to the wall.
- 2. Connect the cable correctly.
- 3. Attach the panel to the mounting box and use the special screwdriver and the screws to fix the panel.

4. Specification

Power supply: 28Vdc(supplied by PC6B)

Camera: 1/2.7" 170° fisheye lens Power Consumption: ≤1W in standby

≤3W in working

Unlock Power output: 12Vdc,280mA

Unlock timing: 1~99s

Working temperature: - 20° C ~ + 55° C

Wiring: 2 wires (non-polarity)

 $\textbf{Dimension:} \ 182(H) \times 93(W) \times 44(D) mm(*surface)$

 $220(H)\times120(W)\times50(D)mm(*flush)$

5. Ordering Information

Model No.	Description	Remark
DT611/MK	Color Fisheye lens outdoor station with machanical key- pad access control(surface mounting version)	NSTC,PAL must be specified
DT611F/MK	Color Fisheye lens outdoor station with machanical keypad access control(flush mounting version)	NSTC,PAL must be specified





DT611/MK

DT611F/MK

6. Accessories(Included in package)

Screw stopper x 4	Mounting screw x 4	Wall mounting screw x 4
	e _{ee}	-
Screwdriver x 1	Connector x 1	

^{*}Surface means surface mounting model DT611/MK

^{*}Flush means flush mounting model DT611F/MK

D611(MK) Series Product Information



7. Packing Information

Single Package



Dimensions: 200(H)×100(W)×60(D)mm(surface)

225(H)×140(W)×63(D)mm(flush)

Gross Weight: ≈0.76Kg(surface)

≈1.15Kg(flush)

Carton Package



Carton: 265(H)×415 (W)×360(D)mm

Quantity: 28PCS(surface) 15PCS(flush)